



Brushes are located between the brushing robot and the duct to be cleaned, undoubtedly an element of great importance to achieve a more effective cleaning in both circular and square ducts.

		NYLON	
DIAMETER (mm)	THICKNESS	REFERENCE	
Ø 100	1 mm	CP2011010	
Ø 150	1 mm	CP2011015	
Ø 200	1 mm	CP2021020	
Ø 250	1 mm	CP2021025	
Ø 300	1 mm	CP2021030	
Ø 350	1 mm	CP2021035	
Ø 400	1 mm	CP2021040	
Ø 450	1,5 mm	CP2021545	
Ø 500	1,5 mm	CP2021550	
Ø 600	1,5 mm	CP2021560	
Ø 700	1,5 mm	CP2021570	
Ø 800	1,5 mm	CP2021580	
Ø 1000	1,5 mm	CP2021510	
PACK 5 units - NYLON			
Ø 200/300/400/500/600		CP2201015	

Suitable for heavy duty cleaning encrusted residues moisture or other reasons. Greater power abrasion without scratching the ducts. Great flexibility and elastic recovery.

NYLON FINE			
DIAMETER (mm)	THICKNESS	REFERENCE	
Ø 100	0,5 mm	CP2010510	
Ø 150	0,5 mm	CP2010515	
Ø 200	0,5 mm	CP2010520	
Ø 250	0,5 mm	CP2010525	
Ø 300	0,5 mm	CP2010530	
Ø 350	0,5 mm	CP2010535	
Ø 400	0,5 mm	CP2010540	
Ø 450	0,5 mm	CP2010545	
Ø 500	0,5 mm	CP2010550	
Ø 600	0,5 mm	CP2010560	
Ø 700	1 mm	CP2011070	
Ø 800	1 mm	CP2011080	
PACK 5 units - NYLON FINE			
Ø 200/300/400/500/600		CP2110505	

Ideal for maintenance and cleaning of delicate ducts constructed of coated glass fiber foil Excellent flexibility and elastic recovery. Fine Nylon brushes are highly recommended to combinations in square ducts with nylon brushes.

Adapters for equipment purchased before August 2015



ADAPTER ROTAIR



ADAPTADOR ONE

Accessory to use a single brush on the shaft of the brushing robot.

AC6470050



ADAPTER PROAIR



ADAPTADOR DUO

Accessory to use double brushes on the motor shaft for the brushing robot

AC6470030



ADAPTADOR ONE


Accessory to use a single brush on the motor shaft for the brushing robot.


AC6470040

Brushes for SQUARE DUCTS



The DUO Square is the ultimate solution to reach the most difficult dirt in the corners of square ducts.








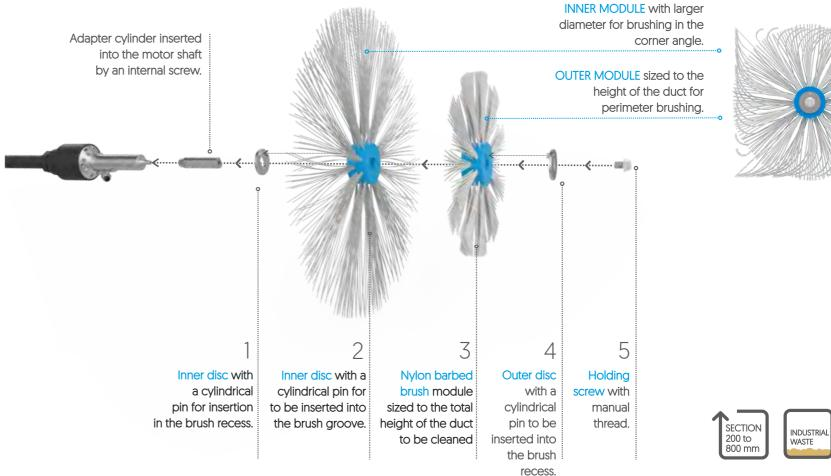
BRUSHES FOR SQUARE DUCTS - PROAIR

The cleaning of a square duct requires the use of a combination of two brush modules with different diameters, material and thickness of the bristles. The DUO Square system combines two rows of brushes, the outer module is always the same size as the duct height, however the inner module requires a specific dimension to achieve effective brushing in the corner.





Mount it in five easy steps!





SQUARE DUCT BRUSHES - ROTAIR

ROTAIR brushes have only one core and two rows of brushes of different sizes for to be able to clean square ducts.






NYLON SQUARE DUCT BRUSH

DIAMETER (mm)	REFERENCE	
Ø 200	CP2032030	
Ø 250	CP2032535	
Ø 300	CP2033040	
Ø 350	CP2033550	
Ø 400	CP2034055	
Ø 500	CP2034060	
Ø 600	CP2034070	
PACK 5 units		


If you need other sizes of brushes, please contact us. Prices do not include taxes and transport..

Ø 250/300/350/400/500 | CP2300510

Double row brushes, two brushes in one.



Reaches the corners with only one brush.









Management System ISO 9001:2015 ISO 14001:2015

www.tuv.com ID 9105083228

